

DIRECTORATE OF INVESTIGATION AND ASSET TRACING

MONTHLY REPORT, FEBRUARY 2010

Introduction

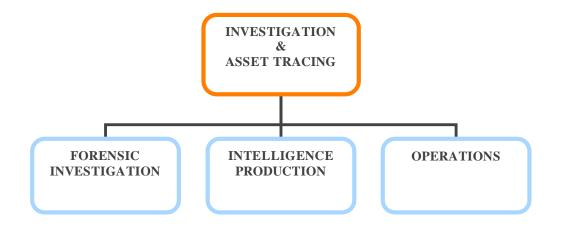
The Directorate of Investigation and Asset Tracing is one of the four Directorates of the Kenya Anti-Corruption Commission. The functions of the Directorate are to;

- Investigate Corruption and Economic Crimes as stipulated in the Anti-Corruption and Economic Crimes Act (2003).
- Investigate the extent of liability, loss or damage to any public property for purposes of recovery or compensation,
- Investigate and trace the whereabouts of corruptly acquired assets for purposes of recovery.
- Assist any law enforcement agency in the country in investigation of corruption or economic crimes.

The Directorate was reorganised into three Departments, namely; Operations, Forensics and Intelligence.

- i. Operations- comprising two divisions; Reports Centre and Rapid Response,
- ii. Forensics- comprising three divisions; Preliminary Investigation, Forensic Investigation and Asset Tracing,
- iii. Intelligence- comprising two divisions: Analysis, Production and Collection

Structure of the Directorate



Mombasa Office

The Mombasa Regional Office, which is under the Directorate of Investigation and Asset Tracing, commenced operations on 4th June 2007. All the three Departments of the Directorate, namely; Forensic Investigation (FI), Operations (OPS) and Intelligence Production (IP) are represented.

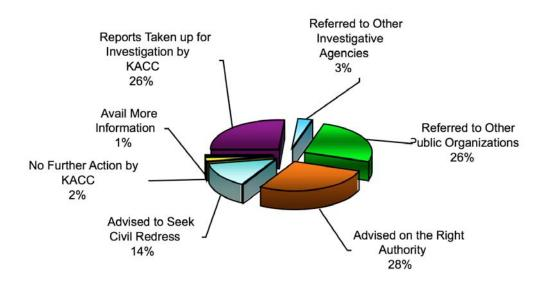
Reports Centre – Nairobi

During the month of **February 2010**, the Reports Centre Division processed **340** reports as compared to **367** in **January 2010**.

After analysis and classification, the reports were disposed off as follows:

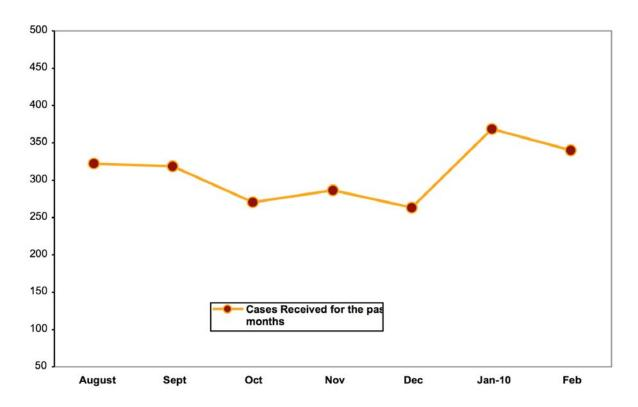
- The Commission took up for investigation 90 reports which were found to be within its mandate. The Intelligence Production Department accounted for 52 of the reports; the Operations Department took up 17, Forensics Department took up 18 reports while the Legal Services the remaining 3 reports.
- 11 reports were forwarded to other investigative agencies for action with the Criminal Investigations Department accounting for 7, the Kenya Revenue Authority 1 and the Immigration Department 3.
- The Commission referred **87** other reports to various Public Service Organisations for administrative intervention.
- In **48** reports the complainants were advised to seek civil redress.
- In 95 reports the complainants were advised on the right authority to report to.
- 6 reports did not disclose offences requiring intervention and were marked for No Further Action (NFA).
- In the remaining **3** reports, the complainants/informers were requested to avail more information.

Categorization of reports processed by KACC in February 2009



Breakdown of Reports Processed.

	Category	Referral Agency	No. of cases	Total	
		KACC - Intelligence Production	52		
	Reports taken-up for action by	KACC – Rapid Response	17	90	
1	KACC	KACC – Forensics	18		
	RACC	KACC - Legal	3		
		Criminal Investigations Department	7		
	Reports Forwarded to Other	Kenya Revenue Authority KRA	1	11	
2	Investigative Agencies	Department of Immigration	3		
		Ministry of Basic Education	27		
		CDF National Management Committee	12		
		Public Procurement Oversight Authority	7		
		Ministry of State for Internal Security	4		
		Ministry of Environment	3	87	
3	Reports Forwarded to Other	Ministry of Medical Services	3		
3	Public Service Organisations	Kenya National Audit Office	2		
		Ministry of Agriculture	2		
		Other Organizations	27		
4	Advised to Pursue the Matter in	Court		48	
5	Advised on the right authority to report matter to				
6	Complainants to Avail More Information				
7	No Further Action by KACC				
Tot				340	



Total cases received for the Past 7 Months.

Reports Centre - Mombasa

A total of **32** cases received and processed in the month of **February 2010**. Disposal after analysis is as follows:-

15 reports fell within KACC's mandate and were distributed as follows:

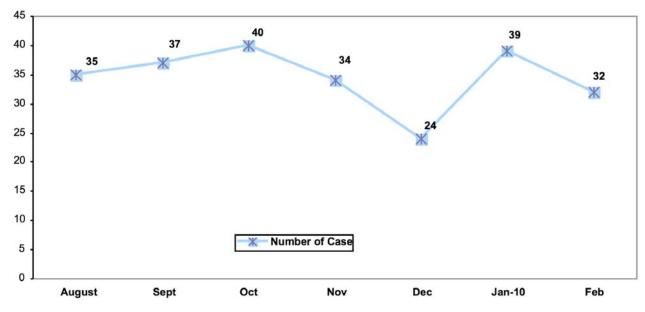
- 4 went to Intelligence Production,
- 4 to Forensic Investigations
- 7 to Rapid Response

4 cases were referred to the other government bodies and investigative agencies.

13 Advised accordingly

TABLE 1: Breakdown of Processed Reports.

	Category	Referral Agency/Department	No of Cases	Total
		Intelligence Production	4	
1	Cases taken up for action by KACC	Rapid Response	7	15
		Forensic	4	
2	Referred to other Investigative Agencies	PCIO	3	
3	Referred to other Organisations	РРО	1	4
4	Advised	Pursue the matter in court	3	13
-	Auviseu	Right Authority	10	15
то	TAL			32



No of Cases received for the past 6 Months.

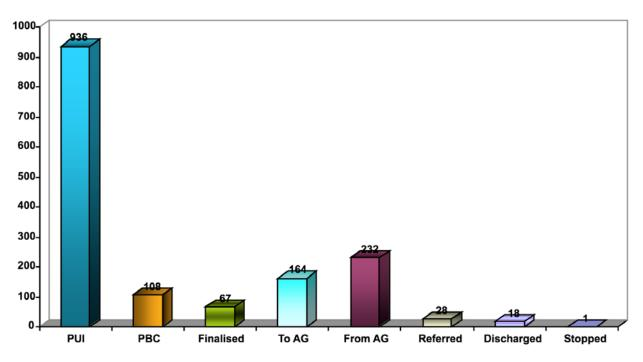
Case Output for	the month	of February 2010
------------------------	-----------	------------------

Item	Description	No. of	Cases
		Segment	
1.PUI	Cases Pending Investigation		
	Cases Received for Investigation	13	
	Cases Assigned for Investigation	13	9
	Completed Files Forwarded to Crime Reader	4	
2.Pbc	Cases Taken to Court:		
	- Cases Taken for Plea	8	8
3.Finalised	Cases Finalized Before Court:		
	- Convictions	-	
	- Acquittals	-	_
	- Discharges	-	_
	- 'Nolle prosequi'	-	
4.TO A-G	Files sent to the Attorney-General:		
	- With Recommendation to Prosecute	10	
	- With Recommendation for Closure	1	11
	- With Recommendation for Administrative Action	-	
	After Further Investigations	-	
5. From A-G	Files Received from the Attorney-General		
	To Prosecute	8	9
	To Close Due to Insufficient Evidence	-	
Advice	For Administrative Action	-	
	For Further Investigation	1	

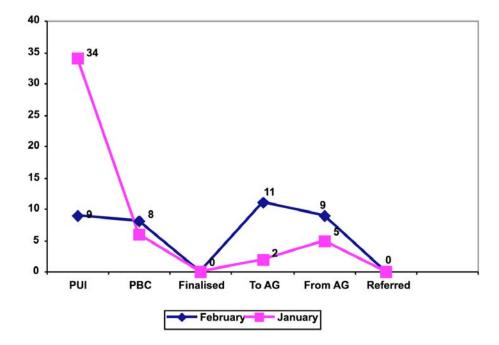
	To Consolidate	-	
6.REFERRED	Cases Referred to Other Agencies		-
7.REPORTS	Investigation Reports Prepared For Action		-

* Bribe demand cases not included.

Graphical Representation of the Cases as of 28th February 2010



Comparative Analysis of Cases processed in January 2010 and February 2010



Forensic Investigation – Mombasa

Below is a tabulation of cases and their respective status handled by the Department in February 2010

Item	Description/Status	No of cases	Total
1. Cases/ Reports	Case Status/Distribution		
	New Cases Received during the month	4	
	Cases assigned for Investigations	2	22
	Cases under investigations	16	_
	Cases awaiting allocation	-	-
2.To A-G	Files sent to Crime Reader(s)		
	- With Recommendation to Prosecute	1	
	- With Recommendation for Closure	-	1
	- With Recommendation for Administrative	-	
	Action		
	- After Further Investigations	-	
3. From A-G	Files Received from the Attorney-		
	General/Crime Reader(s)		
	To Prosecute	1	
	To Close Due to Insufficient Evidence	-	1
	For Administrative Action	-	
	For Further Investigation	-	_
	To Consolidate	-	
4. Court	Cases in Court:		
	- Cases Taken for Plea	-	1
	- Cases on going	-	
5. Finalised	Action taken		
	- Convictions	-	
	- Acquittals	-	
	- Discharges	-	
	- 'Nolle prosequi'	-	1
	- Recommended for Administrative action	-	
6. REFERRED	Cases Referred to Other Agencies	-	

Rapid Response – Nairobi

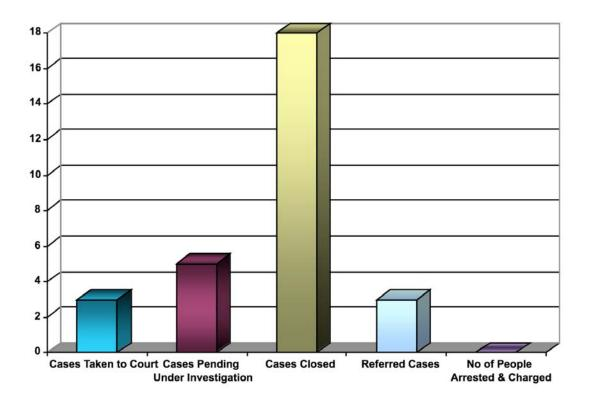
Summary of Cases Received in February 2010

Below is a tabulation of cases and their respective status handled by the Department in February $2010\,$

New cases received During the Month

Categor	V	Status	PREVIOUS	Feb, 2010	Cumulativ
Category		Status	No. of cases	No. of cases	e total
		Number of cases taken to court	3	-	3
1.	Bribery Cases pending under Inv	Cases pending under Investigations	2	3	5
1.	Dirocry	Cases Closed, No Further Action	4	14	18
		Cases referred	2	1	3
		РАКА			
2.	2. Sting				
TOTAL			11	18	29
Number of persons arrested and charged				-	

Graphical Representation of the cases processed.





The summary below shows the cumulative total number of cases dealt with by the Rapid Response Division- Nairobi from January-February 2009.

Status	Jan	Feb	Total
Number of cases taken to court	3	3	6
Cases Closed, No Further Action	12	18	30
Cases Referred	29	3	32
Number of Persons arrested and charged	0	0	0
Cases Pending Under Investigation			5

Rapid Response – Mombasa

The summary below shows the cumulative total of cases dealt with by the Rapid Response Division, Mombasa, in February 2010

Item	Description/Status No of cases					
1. Cases/	Case Status/Distribution					
Reports	New cases received during the month	7				
Cases under investigations 6		6	7			
	Cases taken for plea 1		1			
	Cases referred		-			
	Cases closed- NFA	Nil	1			

Running Summary of Cases in 2010

Status	Jan	Feb	Total
Number of case taken to Court	1	1	2
Cases closed. No further action	2	-	2
Cases referred		-	-
Number of Persons arrested and charged	2	-	2
Cases Pending under investigation			6

Intelligence Production Department- Nairobi

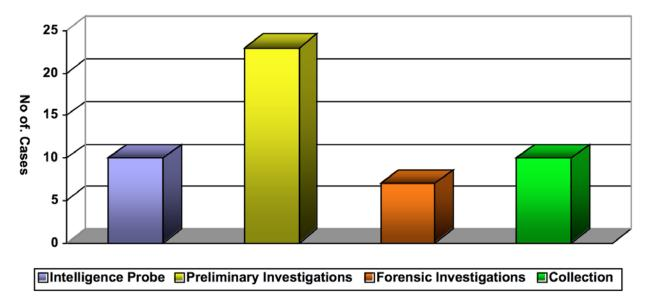
The following report outlines the activities undertaken by Intelligence Production Department during the month under review.

1. Reports

The Department received **20** reports from the Report Centre, **24** Intelligence Reports (IR) from various officers during the month of February **2010**. **Breakdown**

Ite	m	Sources		No of Reports	Total
		Report C	Centre	20	
Re	ports Received		ntial Sources (Self d by officers)	24	44
Ha	Handling of the Reports				
	Task	Division		No of Reports	
1	Intelligence Development/Probe	Collectio	on	10	
2	Analysis	Retained	for analysis	4	
3	Preliminary Investigations	Preliminary Investigations		23	
4	Forensic Investigations	Forensic Investigations		7	
TC	DTAL			44	

Graphical Representation of Handling of Cases



Intelligence Production – Mombasa

The following report outlines the activities undertaken by Intelligence Production Department during the month under review.

Reports

The Department received 4 Reports from the Reports Centre and 9 reports from confidential sources.

Highlights of the Months Activities

- 1. Surveillance on reports of diversion into the local market of highly the valuable Extra Neutral Alcohol meant for export to neighbouring countries in a bid to evade payment of taxes.
- 2. Intelligence probe on reports of underpayment of taxes on imports of textiles and used clothing.

- 3. Surveillance on reports of irregular importation of used motor vehicles at various Container Freight Stations
- 4. Target Study and development of work plans/tactical plans for Intelligence Led Anti-Corruption Model (ILACOM) for the Municipal Council of Mombasa
- 5. Asset tracing on allegations of undeclared wealth of a KRA officer.

Iten	n	Sources		No of Reports	Total
Reports Received		Re	port Centre	4	13
кер	ons Received	Co	nfidential Sources	9	15
Har	ndling of the Re	por	ts		
	Task		Division	No of Reports	
1	Intelligence Probe		New tasks to Collection Division	13	
1			Tasks completed during the month	2	
2	Preliminary Investigation		Preliminary Investigation	1	
3	Full Investigation		Forensic Investigation	0	